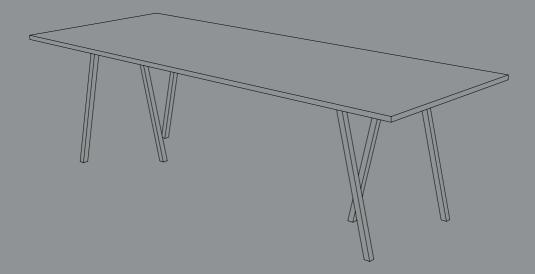
LOOP STAND TABLE

L160 / 180 / 200 CM L250 CM – Crossbar extension Loop Stand Support



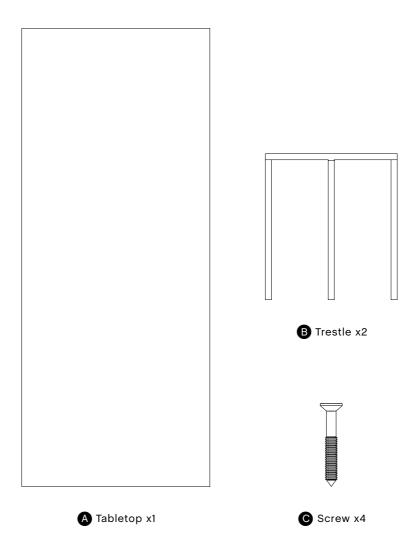
DESIGN BY LEIF JØRGENSEN



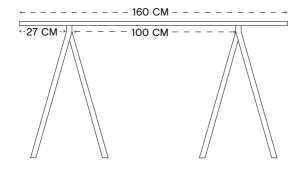
- INSTRUCTION MANUAL -

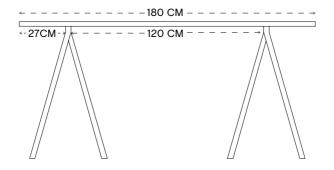
L160 / 180 / 200 CM

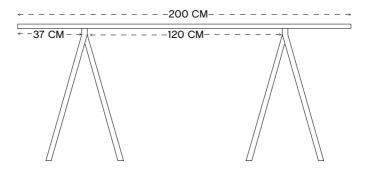




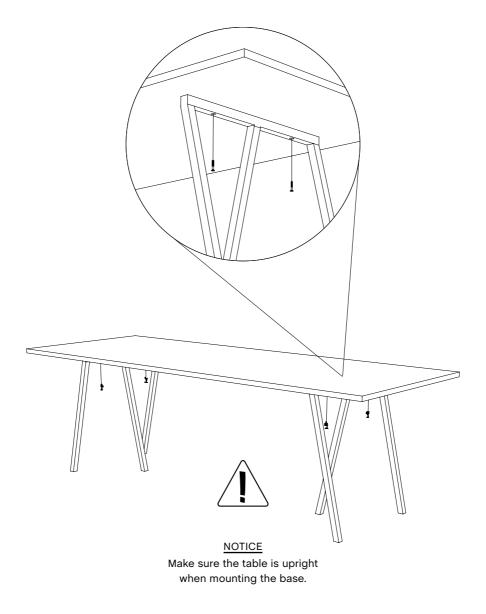
- RECOMMENDED TRESTLE PLACEMENT -








Place the tabletop (A) on the trestles according to the recommended trestle placement. Insert the (C) parts, screwing them through the trestles and into the tabletop.



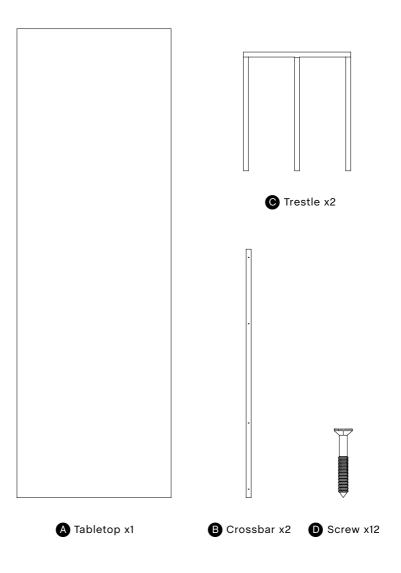


2.

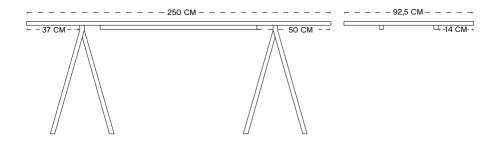
- INSTRUCTION MANUAL -

L250 CM - Crossbar extension

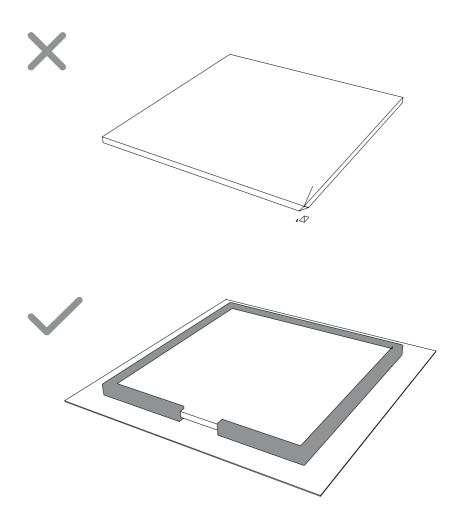




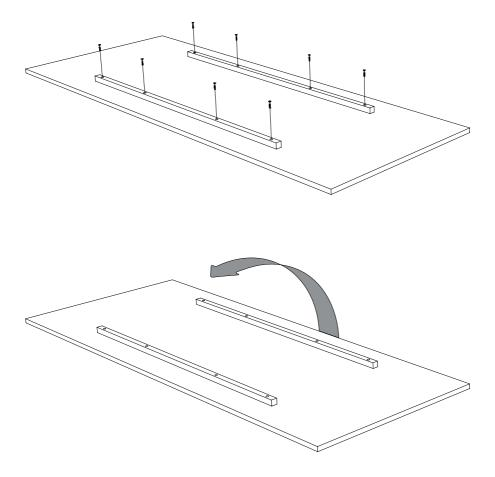
- RECOMMENDED TRESTLE PLACEMENT -



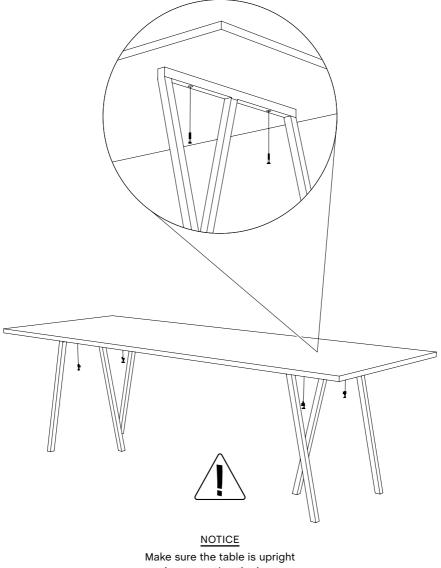
Protect the table top from scratches and other damage while assembling.



Screw the **B** parts to the tabletop using the **D** parts. Turn the tabletop over (2 persons recommended).



Place the tabletop (A) on the trestles according to the recommended trestle placement. Insert the (D) parts, screwing them through the trestles and into the tabletop.



when mounting the base.



3.

CAUTION

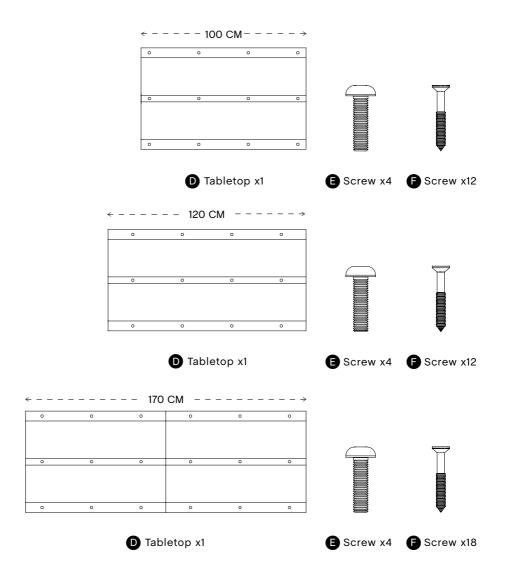
When you move your furniture, make sure you lift it rather than pulling or pushing it. If the table is unbalanced, please spread the trestle legs in order to align the legs.



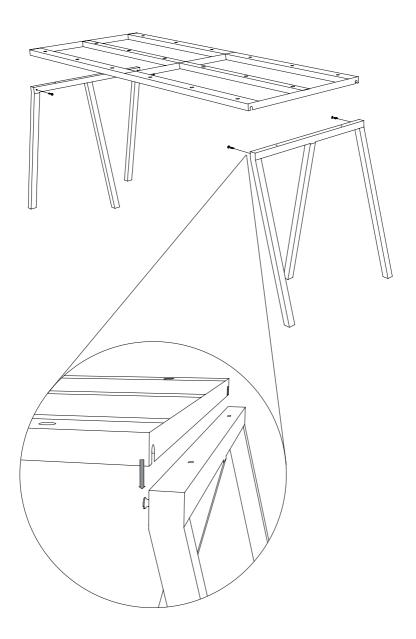




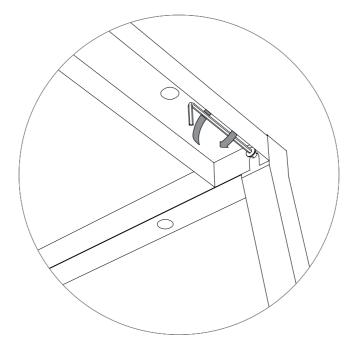
<u>NOTICE</u> Spread the trestles in order to align the legs. - LOOP STAND SUPPORT, OPTIONAL -

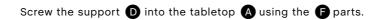


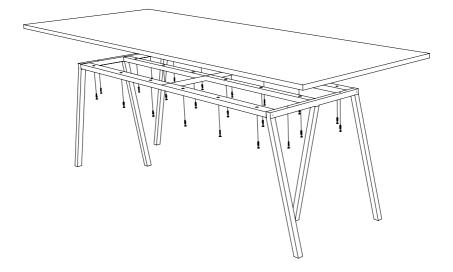
Place the trestles standing upright, and slide in the support **D** using the **B** parts. Do not tighten the **B** parts completely in order to slide in the support **D**.



Tighten the \blacksquare part to secure the support \square to the trestle.









4.

Our Care & Maintenance offers guidance for optimal maintenance of your HAY product. It includes advice and instructions on cleaning and caring for specific materials to prolong the life of your furniture.



Please find our Care & Maintenance guide by scanning the QR code



You can find more relevant information on Loop Stand Table by scanning the QR code

You can also find the same information here hay.dk/downloads

Havnen 1 8700 Horsens Denmark +45 3164 6000 / hay@hay.com

